





واردات و فروش انواع دیزل ژنراتورهای صنعتی

www.Dieselniro.com

volvo penta genset engine **TAD532GE**

1500 rpm, 127 kW (172 hp) – 1800 rpm 132 kW (179 hp)



The TAD532GE is a powerful, reliable and economical Generating Set Diesel Engine.

Durability & low noise

Designed for easiest, fastest and most economical installation. Well-balanced to produce smooth and vibration-free operation with low noise level.

To maintain a controlled working temperature in cylinders and combustion chambers, the engine is equipped with piston cooling. The engine is also fitted with replaceable cylinder liners and valve seats/guides to ensure maximum durability and service life of the engine.

Low exhaust emission

The state of the art, high-tech injection and charging system with low internal losses contributes to excellent combustion and low fuel consumption.

The TAD532GE is certified for EU Stage 2 exhaust emission regulations.

Easy service & maintenance

Easily accessible service and maintenance points contribute to the ease of service of the engine.


Technical description

Engine and block

- Optimized cast iron cylinder block with optimum distribution of forces
- Piston cooling for low piston temperature and reduced ring temperature
- Drop forged steel connecting rods
- Crankshaft hardened bearing surfaces and fillets for moderate load on main and bigend bearings
- Keystone top compression rings for long service life
- Replaceable valve guides and valve seats
- Three PTO positions at flywheel end
- Lift eyelets
- Flywheel housing with connection acc. to SAE 2
- Flywheel for flexible coupling and friction clutch
- Transport brackets

Lubrication system

- Full flow disposable spin-on oil filter, for extra high filtration
 Rotary displacement oil pump driven by the
- Rotary displacement oil pump driven by the crankshaft
- Deep centre oil sump, 30° inclination
 Oil filler on top
- Oil dipstick, short in front
- Integrated full flow oil cooler, side-mounted



Features

- Electronic governing, EDC 4
- CAN bus communication
- Compact design
- High power to weight ratio
- Emission compliantNoise optimized engine design
- A wide selection of optional equipment and power settings

Fuel system

- Six hole fuel injection nozzles
- Direct injection unit pumps
- Electronic governor with smoke limiter function
- Washable fuel prefilter with water separator
- Rotary low-pressure fuel pump
- Fine fuel filter of disposable type

Intake and exhaust system

- Connection flange for exhaust line
 Turbo charger, centre low with exhaust flange
- Closed crankcase ventilation
- Heater flange in charge air inlet (without power relay)

Cooling system

- Belt driven, maintenance-free coolant pump with high degree of efficiency
- Efficient cooling with accurate coolant control through a water distribution duct in the

cylinder block

- Reliable thermostat with minimum pressure drop
- Cooling water pipe, inlet and outlet
- Fan hub
- Cooling package

Electrical system

- 12 V electrical system
- Alternator 55A / 12V, low left
- Starter motor, 3.1 kW / 12V, single pole
- ECU (without high altitude sensor) control and monitoring of oil pressure, coolant temperature, coolant level, charge air pressure, engine rpm and fuel temperature compensation
- Engine wiring



TAD532GE

Technical Data

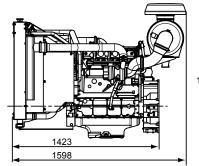
Technical Data		
General Engine designation No. of cylinders and configuration Method of operation Bore, mm (in.) Stroke, mm (in.) Displacement, I (in ³) Compression ratio Dry weight, kg (lb) Wet weight, kg (lb)		in-line 4 4-stroke 108 (4.25) 130 (5.12) 4.76 (290) 17.5:1 575 (1268)
Performance with fan, kW (hp) at:	1500 rpm	1800 rpm
Prime Power Standby Power	114 (154) 127 (172)	118 (161) 132 (179)
Lubrication system Oil consumption, liter/h (US gal/h) a	1500 rpm	1800 rpm
Prime Power Standby Power Oil system capacity incl filters, liter	0.08 (0.021) 0.08 (0.021)	0.08 (0.021)
Fuel system Specific fuel consumption at:	1500 rpm	1800 rpm
Prime Power, g/kWh (lb/hph) 25 % 50 % 75 % 100 % Standby Power, g/kWh (lb/hph)	239 (0.388) 213 (0.345) 210 (0.340) 214 (0.346)	261 (0.423) 224 (0.364) 218 (0.353) 222 (0.359)
25 % 50 % 75 % 100 %	228 (0.370) 210 (0.340) 209 (0.339) 216 (0.350)	243 (0.393) 218 (0.354) 218 (0.354) 225 (0.365)
Intake and exhaust system Air consumption at 27°C, m³/min (ci	1500 rpm	1800 rpm
Prime Power Standby Power	7.55 (267) 8.03 (284)	9.0 (318) 9.6 (339)
Max allowable air intake restriction, kPa (In wc) Heat rejection to exhaust, kW (BTU/min) at:	3.5 (14.1)	3.5 (14.1)
Prime Power Standby Power Exhaust gas temperature after turbine, °C (°F) at:	90 (5118) 104 (5914)	99 (5630) 116 (6597)
Prime Power Standby Power Max allowable back-pressure in exhaust line, kPa (In wc) at:	507 (945) 532 (990)	484 (904) 528 (983)
Prime power Standby Power Exhaust gas flow, m³/min (cfm) at:	5 (20.1) 3 (12.0)	7 (28.1) 3 (12.0)
Prime power Standby Power	21.2 (749) 23.2 (818)	24.3 (857) 27.6 (973)
Cooling system Heat rejection radiation from engine kW (BTU/min)	1500 rpm	1800 rpm
Prime Power Standby Power Heat rejection to coolant kW (BTU/n	12 (683) 13 (739)	13 (739) 14 (797)
Prime Power Standby Power Fan power consumption, kW (hp)	56 (3207) 63 (3566) 3.8 (5)	61 (3475) 68 (3873) 6.6 (9)
	5.5 (5)	0.0 (0)

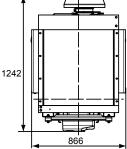
Standard equipment

Engine	
Automatic belt tensioner	•
Lift eyelets	•
Flywheel	
Flywheel housing with conn. acc. to SAE 2	•
Flywheel 10" and 11.5" disc	
Vibration dampers	
Engine suspension	•
Fixed front suspension	
	•
Lubrication system	
Oil dipstick	•
Full-flow oil filter of spin-on type	•
By-pass oil filter of spin-on type	•
Oil cooler, side mounted	•
Low noise oil sump	•
Fuel system	
Fuel filters of disposable type	•
Electronic unit injectors	•
Pre-filter with water separator	•
Intake and exhaust system	
Air filter with replaceable paper insert	•
Air restriction indicator	
Air cooled exhaust manifold	•
Connecting flange for exhaust pipe	
Exhaust flange with v-clamp	
Turbo charger, low right side	•
Crankcase ventilation	•
	•
Cooling system	1.
Tropical radiator incl intercooler	_1)
Gear driven coolant pump	•
Fan hub	•
Pusher fan	_ ¹)
Fan guard	_ ¹)
Belt guard	_ ¹)
Control system	
Engine Management System (EMS) with CAN	√-bus
interface SAE J1939 and stand alone interface	• •
Alternator	
Alternator 55A / 12 V	•
Starting system	
Starter motor, 3.1 kW, 12 V	•
Connection facility for extra starter motor	
Instruments and senders	•
Temp and oil pressure for automatic	
stop/alarm 103°C	•
Engine Packing	
Plastic wrapping	•

¹⁾must be ordered, se order specification – optional equipment or not applicable

included in standard specification





Note! Not all models, standard equipment and accessories are available in all countries.

All specifications are subject to change without notice. The engine illustrated may not be entirely identical to production standard engines.

Power Standards

The engine performance corresponds to ISO 3046, BS 5514 and DIN 6271. The technical data applies to an engine without cooling fan and operating on a fuel with calcorific value of 42.7 MJ /kg (18360 BTU/lb) and a density of 0.84 kg/liter (7.01 lb/US gal), also where this involves a deviation from the standards. Power output guaranteed within 0 to +2% att rated ambient conditions at delivery. Ratings are

based on ISO 8528. Engine speed governing in accordance with ISO 3046/IV, class A1 and ISO 8528-5 class G3

Exhaust emissions

The engine complies with Tier 2 and TA-luft exhaust emission regulations.

Rating Guidelines

PRIME POWER rating corresponds to ISO Standard Power for continuous operation. It is applicable for supplying electrical power at variable load for an unlimited number of hours instead of com-mercially purchased power. A10 % overload capability for govering

purpose is available for this rating. MAXIMUM STANDBY POWER rating corresponds to ISO Standard Fuel Stop Power. It is applicable for supplying standby electrical power at variable load in areas with well established electrical networks in the event of normal utility power failure. No overload capability is available for this rating. 1 hp = 1 kW x 1.36 Information

For more technical data and information, please look in the Generating Set Engines Sales Guide



AB Volvo Penta SE-405 08 Göteborg, Sweden www.volvopenta.com